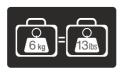
SHAD ENGINEERED FOR RIDING



USER GUIDE TOP CASE SH46







120 75 Km/h MAXIMUM WEIGHT

MAXIMUM SPEED, CHECK LOCAL LAWS.



ALWAYS SECURE AND LOCK PRODUCTS.



ONLY USE RECOMMENDED CLEANING PRODUCTS.

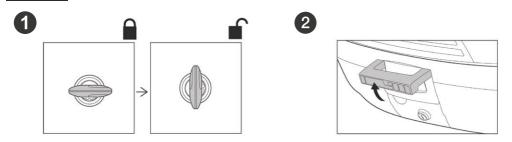


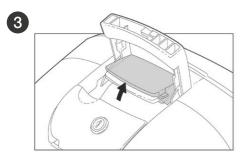
CASES ARE NOT DESIGNED TO PROTECT FRAGILE OBJECTS.



1 M. MINIMUM DISTANCE WITH POWER WASHER.

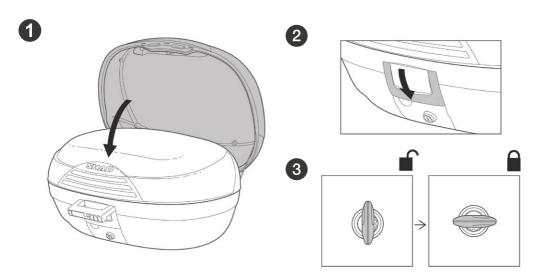
OPEN

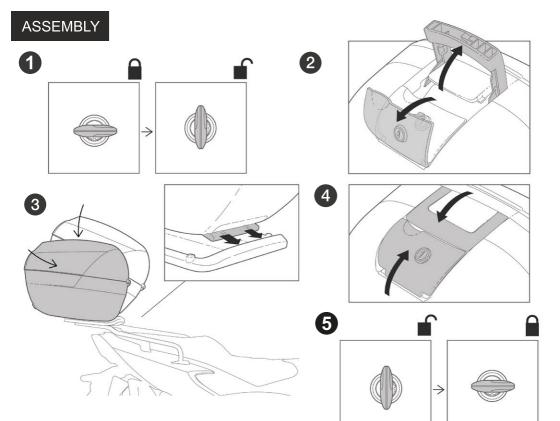




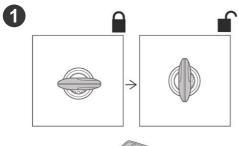


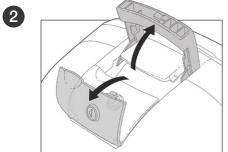
CLOSE

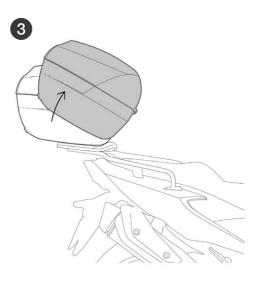




RELEASE







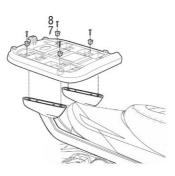
TOP CASE SUPPORT ASSEMBLY

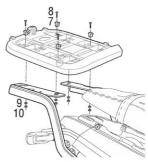
USE TOP CASE PARTS

#	Piece	Quantity
1	Clip	4
2	Screw M6x40	
3	Plastic spacer	
4	Ø6 Washer M6	54
5	Nut M6	4
6	Screw M6x30	4
		No la companya da compa
1	\sim	
6	- C	\sum

USE FITTING KIT PARTS

#	Piece	Quantity
7	Metal spacer	4
8	Screw M8x20	4
9	Washer M8	4
10	Nut M8	4







CHECK BIKE COMPATIBILIT WWW.SHAD.ES * SHAD Top Master*

SHAD Top Master*



SHAD EUROPE NAD ... HEADQUARTERS

SHAD

T: (+34) 935 795 866 Octave Lecante, 2-6 Mollet del Valles, 08100 Barcelona - Spain

SHAD CHINA

T: (+86) 21 6236 5730

Room 501 (Zone 1-T3),

No.1, Lane 268, Tai Hong Road,

MinHang District, 201107

Shanghai - China

SHAD USA

T: (+1) 305 652 6366 19096 NE 4th Court Miami FL, 33179 USA

SHAD INDONESIA

DESIGNED IN BARCELONA Since 1973

T: (+62) 21 2271 8560 Jl. Kemang Selatan VIII No.56 Unit B Jakarta 12730 Indonesia





AS PART OF THE TERRA DEVELOPMENT PROJECT, FROM SHAD WE HAVE ACQUIRED THE COMMITMENT TO FIGHT AGAINST CLIMATE CHANGE BY REFORESTATION.



Expand our SHAD forest CAN YOU HELP US REFOREST? JUST ENTER AND SEE HOW