RIG 400 Series

User Guide

Contents

```
Setup and basics 3

Assemble headset 3

Be safe 3

Volume 3

Mute 4

Setup PS4 4

Setup Xbox One 4

Support 5
```

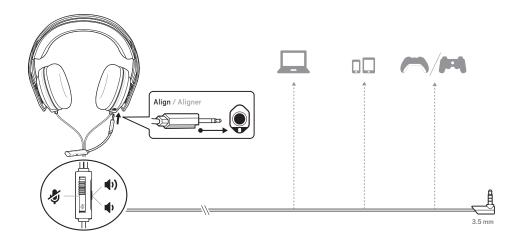
Setup and basics

Assemble headset

Your headset components easily snap into the headset frame to configure the best fit and sound.

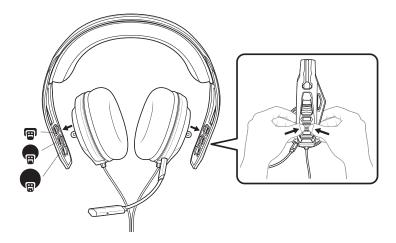
1 Follow the diagram to put your headset together.

IMPORTANT When inserting the boom, align the notches on the boom jack and port. The microphone will not work if the boom is inserted incorrectly.



NOTE Laptop, tablet and mobile device compatibility and use with these devices is not tested nor endorsed by Sony Interactive Entertainment Europe.

The headband adjusts to three sizes (small, medium, large) by moving the earcups. To remove an earcup, press the earcup to detach it from the headband.

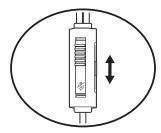


Be safe

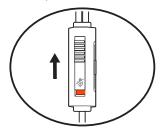
Please read the safety guide for important safety, charging, battery and regulatory information before using your new headset.

Volume

To adjust the volume, slide the volume control.



Mute To mute your headset, slide the mute switch to reveal the red color.



- Setup PS4 1 To setup your headset for PS4, first go to Settings > Devices > Audio Devices > Output to Headphones > All Audio
 - 2 For system volume control, go to Settings > Devices > Audio Devices > Output to headphones > Volume Control

Setup Xbox One

To setup your headset for Xbox One, go to **Display and sound > Kinect and devices > Select device** and adjust settings

Support

EN 0800 410014	FI 0800 117095	NO 80011336
AR	FR	PL
+44 (0)1793 842443*	0800 945770	+44 (0)1793 842443*
CS	GA	PT
+44 (0)1793 842443*	1800 551 896	800 84 45 17
DA	HE	RO
80 88 46 10	+44 (0)1793 842443*	+44 (0)1793 842443*
DE Deutschland 0800 9323 400 Österreich 0800 242 500 Schweiz 0800 932 340	HU +44 (0)1793 842443*	RU 8-800-100-64-14 +44 (0)1793 842443*
EL	IT	SV
+44 (0)1793 842443*	800 950934	0200 21 46 81
ES 900 803 666	NL NL 0800 7526876 BE 0800 39202 LUX 800 24870	TR +44 (0)1793 842443*
*Support in English		

For warranty details, go to plantronics.com/warranty.

NEED MORE HELP?

plantronics.com/support

plantronics®

Simply Smarter Communications™

Plantronics, Inc.Plantronics B.V.345 Encinal StreetScorpius 171Santa Cruz, CA 950602132 LR HoofddorpUnited StatesNetherlands

© 2017 Plantronics, Inc. Plantronics and RIG are trademarks of Plantronics, Inc. registered in the US and other countries. "PlayStation" and "DUALSHOCK" are registered trademarks of Sony Interactive Entertainment Inc. All rights reserved. All other trademarks are the property of their respective owners. Patents: EM 002814079; patents pending.

207795-06 (01.17)