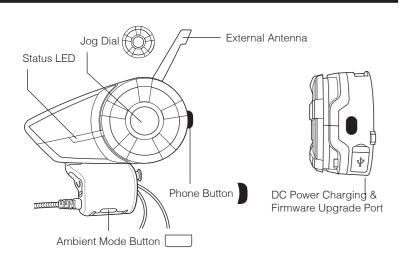
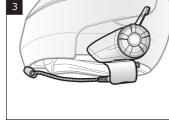
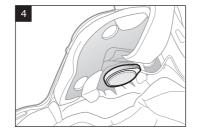
20S Quick Start Guide



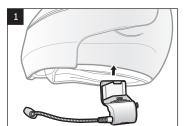


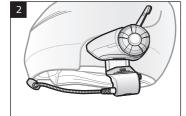




Microphone Direction

Installation





Button Operation









Power On/Off

Volume Adjustment

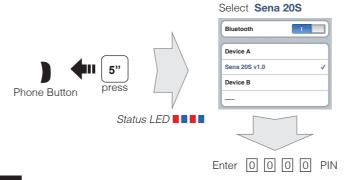


Ambient Mode

Phone Button



Bluetooth Pairing Phone, MP3 and GPS



Mobile Phone















Battery Check

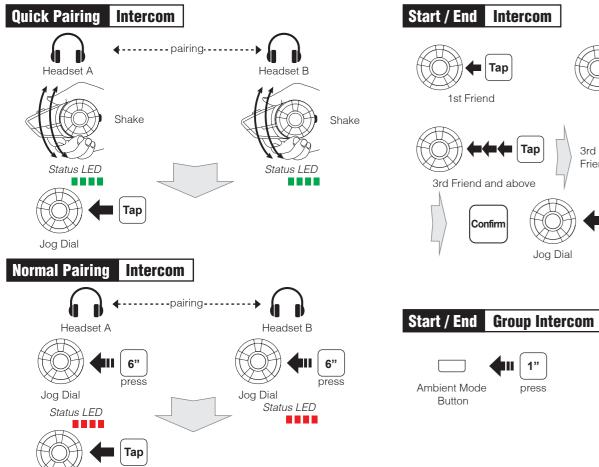


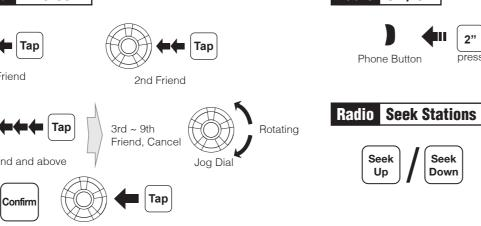
Configuration Menu



There is **Universal Intercom Pairing** in the Configuration Menu.

1 14.Dec. 2





Radio Scan Up FM Band

Down

Radio On / Off

Phone Button

Up



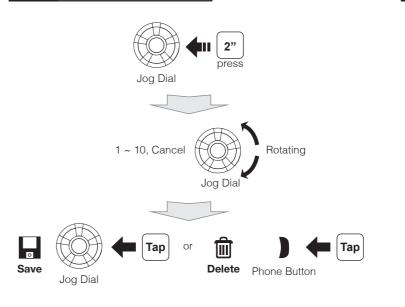
"FM Radio"

while Pressing

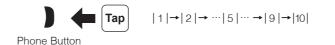
Save to preset while scanning



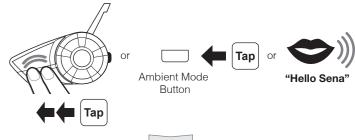
Radio Save or Delete Preset



Radio Move to Preset Station



Voice Command

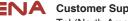


Voice Command	Function
"Music"	Music play/pause
"FM radio"	FM Radio on/off
"Intercom [one, two, , nine]"	Start/End each intercom
"Speed dial [one, two, three]"	Speed dialing

A full version of the manual is downloadable at www.sena.com.

Sena Technologies, Inc.

www.sena.com



Customer Support: support.sena.com Tel (North America): 408-300-9797

E-mail: support@sena.com