
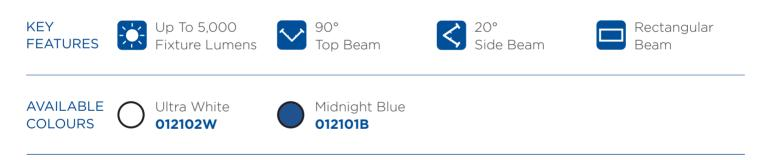


# SPORT S3116S SURFACE MOUNT



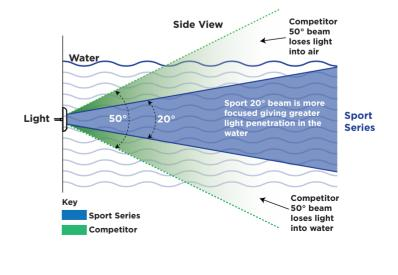
The OceanLED Sport series is the perfect choice for fishing and cruising in small to medium sized boats.



Packing an impressive 5,000 fixture lumens into a low profile, compact design with Midnight Blue and Ultra White light options.

Advanced optics, designed exclusively by OceanLED, offer a truly striking 90° top beam angle with a focused 20° side beam angle providing greater water penetration and a significantly larger area illuminated without any loss.

- 20% brighter than its competitors, illuminating a significantly larger area.
- 60% narrower focused side beam angle providing greater water penetration.
- True 90° beam angle with no fading at the edge gives better illumination.



OceanLED SPEC SHEET / Sport Series / S3116s / 300117 / v7.0 / Specifications are subject to change without notice. Trademarks are the property of OceanLED.

# 11,600 LUMENS / 5,000 FIXTURE LUMENS

Best-in-class performance from this ultrabright light makes it the obvious choice for those who want to stand out from the crowd.

## 90°/20° BEAM ANGLE

A true wide-angled, focused beam lights up a large area of the water.

## COMPACT AND SIMPLE DESIGN

Made from corrosion resistant Alu Bronze, there is a lot packed into this 10cm light.

#### SIMPLE TO INSTALL

12.5mm hole in the hull to feed the cable through and 3 screws to hold in place. No bonding required.

# EASY TO CLEAN

Thanks to its Tritonium coating, a simple wipe of the lens removes any underwater growth, saving hours of scrubbing each time you use it.

## FISH-STROBE MODE

Exceptionally bright, randomised strobing of the light is proven to attract more fish and catch more bait.

## ACTIVE THERMAL CONTROL

ATC prevents overheating. In the event of overheating the ATC system will reduce the LED power level in order to protect the LEDs, or in extreme cases, turn off the fixture completely.

# S3116s SPECIFICATIONS

#### BOX CONTENTS

Sport Series LED Light and Cable

In-line Fuse Kit

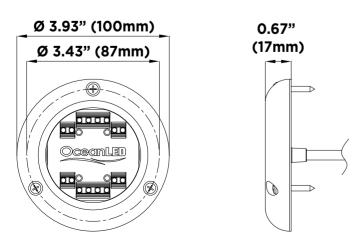
Mounting Screws

Quick Install Guide

ACCESSORIES	PART
4 Way V DC Power Junction Box	019901

#### MOUNTING RECOMMENDATIONS

Up to 65' (20m)	
2-4' (0.5-1.2m)	
2-6	
8-10" (20-25cm)	
TECHNICAL	
11600	
5000	
40,000+ Hours	
9-32V DC	
12V DC 5.5A 24V DC 2.4A	
Internal, Reverse Polarity Protected	
PHYSICAL	
700g	
9.84' (3m)	
0.5" (12.5mm)	
AB2 Aluminium Bronze	



\*Fixture Lumens rating is a measurement of total light output from a finished lighting fixture. This measurement can only be obtained from either a Goniophotometer or an Integrating sphere. Fixture Lumens is the most reliable, professional measurement of light output. OceanLED has heavily invested in these measurement apparatus and has had all its data verified by the Lighting Association of Great Britain.